

More Precision.

eddyNCDT 3100

Non-contact eddy current displacement measurement





System design

Eddy current sensors from Micro-Epsilon are designed for non-contact displacement, distance, movement and position measurements, but also for registering oscillations and vibrations. These sensors are an excellent choice when you need high precision in harsh industrial environments (pressure, dust, temperature). Eddy current sensors from Micro-Epsilon are known for their extreme precision, and they are even used for high-precision nanometre measurements.

The 3100 series sensors offer an extensive temperature operating range. The single-channel displacement measurement system uses a patented temperature compensation method to provide first-class stability.

Benefits

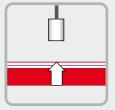
The new eddyNCDT 3100 includes an extremely compact controller and matching innovative sensors. Sensors and cables come with an integrated EEPROM memory module that stores all the major sensor and cable data. All sensors are factory calibrated to adjust to ferromagnetic and non-ferromagnetic materials. Therefore, a precise definition of the measuring object is not required in advance. The controller automatically receives all the basic data from the sensor. The controller housing is made from solid cast aluminium and is protected to IP67. Each controller comes with a default IP address, which can be used for communications via a web browser. All settings are made in the browser, eliminating the need for any special software. The sensors are connected through a 3m or 9m PTFE cable.

- Sensor replacement using an integrated **EEPROM** module, no additional calibration
- Default calibration for ferromagnetic and non-ferromagnetic materials
- Ultra-flexible cable
- Pressure resistant sensors
- Interfaces: Ethernet
 - 4 20mA / 0 10V
- Measuring ranges 0.5mm 15mm
- Configuration via web browser

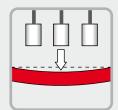
TYPICAL APPLICATIONS



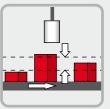
Vibrations, displacement, oscillations, run-out



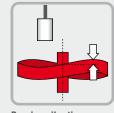
Shift, displacement, position, expansion



Deflection, deformation, waviness



Dimensions, dimensional tolerances, part recognition lubricating gap, wear



Bearing vibrations,

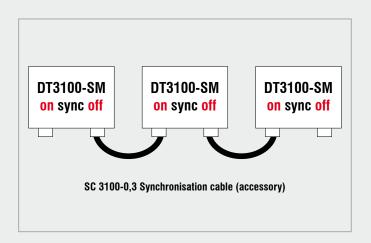


Bearing vibrations, lubricating gap, wear

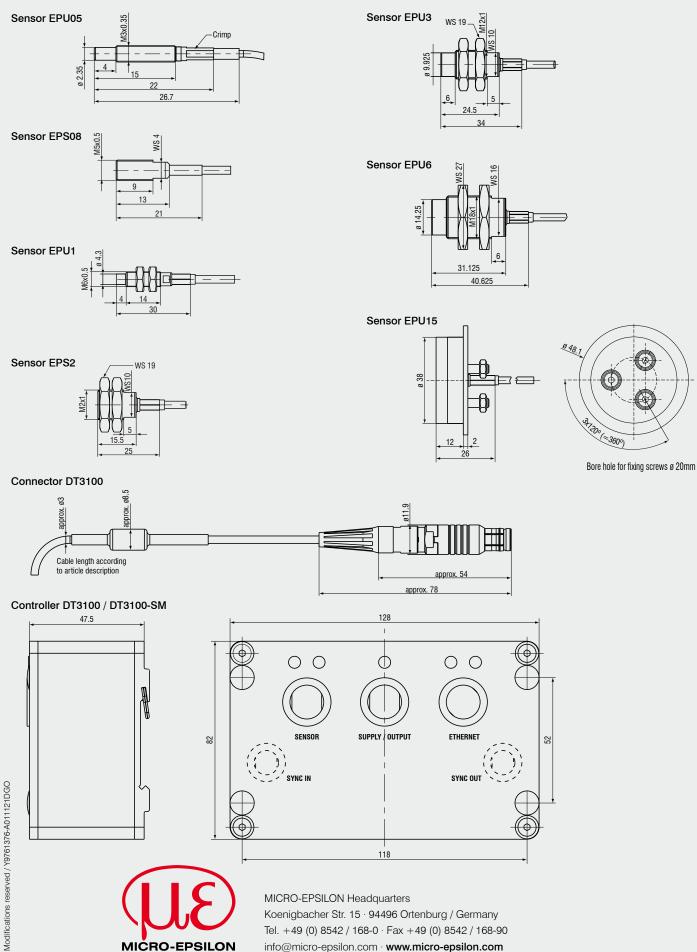
Sensor		EPU05	EPS08	EPU1	EPS2	EPU3	EPU6	EPU15
Shielded			•		•			
Unshielded		•		•		•	•	•
Measurement range		0.5mm	0.8mm	1mm	2mm	3mm	6mm	15mm
Cable length	3m	•	•	•	•	•	•	•
Cable length	9m			•	•	•	•	•
Reference distance		0.05mm	0.08mm	0.1mm	0.2mm	0.3mm	0.6mm	1.5mm
Linearity		< ± 0.25 % FSO						
Reproducibility		< 0.5 μ m	< 0.5µm	< 1µm	< 2µm	< 2µm	< 5µm	< 15µm
Resolution 1)		0.025µm	0.04 μ m	0.025µm	0.05μm	0.075µm	0.15µm	0.375μm
		0.005 % FSO 0.0025 % FSO						
Frequency response		Voltage output 25kHz (-3dB)						
		Digital (Ethernet): 14.4kHz; 7.2kHz; 3.6kHz (16 bit each)						
Temperature compensation range		Standard: 10 to 65°C						
Temperature range	Controller	Operation mode: 10 to 50°C						
	Sensors	-30 to 100°C						
Temperature stability	Sensors (MMR)	± 0.025 % FSO /°C						
	Electronics (MMR)	0.05 % FSO /°C						
Outputs		0 10V / 4 20mA and Ethernet						
Power supply		24VDC (11 30V) / approx. 205mA						
Synchronisation	only for DT3100-SM	via cable SC 3100-0,3 (accessory)						
Protection class		Controller IP 65						
		Sensors IP 67+						

Synchronisation

In the case that more sensors of the series eddyNCDT 3100 are operated next to each other, an influence due to a hardly different oscillator frequency (beat frequency) is possible. This can be avoided by synchronisation. The eddyNCDT 3100-SM is equipped with two additional connectors for the oscillator output ("SYNC OUT") and for the input ("SYNC IN). The electronics is working independently until a connection is built. By means of the connections with the synchronisation cable SC3100-0,3, the electronics switch automatically to synchronisation mode. In this way, two up to ten systems can be synchronised with each other.



FSO = Full scale output MMR = Centre of measuring range ¹¹ Static resolution, relates to centre of measuring range



MICRO-EPSILON Headquarters

MICRO-EPSILON

Koenigbacher Str. 15 · 94496 Ortenburg / Germany Tel. +49 (0) 8542 / 168-0 · Fax +49 (0) 8542 / 168-90

 $info@micro-epsilon.com \cdot \textbf{www.micro-epsilon.com}$